

Leading up to 2020 Census







Oklahoma Department of Commerce

Our overarching mission is to create an environment where growth can happen in our state

- We work to attract new businesses to our state
- We work with existing businesses to help them grow
- We strive to provide world-class data and analytics
- We deliver Community Development programs that help local communities prepare for growth



Oklahoma Census 2020 Complete Count Committee Members

- Chairman Brent Kisling Executive Director, Oklahoma Department of Commerce
- Vice Chair Marnie Taylor President and CEO, Oklahoma Center for Non Profits
- Russell Boyd Business Process Engineer, Oklahoma DHS
- Rep. Ty Burns Oklahoma House of Representatives
- David Castillo Executive Director, OKC Hispanic Chamber of Commerce
- Mike Cooper Chairman, Strategic Military Planning Commission
- Christina da Silva Deputy Chief of Staff, City of Tulsa
- Rep. Jason Dunnington Oklahoma House of Representatives
- Rev. Shannon Fleck Executive Director, Oklahoma Conference of Churches
- Lisa Greenlee Dean of Arts and Sciences, Western Oklahoma State College
- Sen. Chuck Hall Oklahoma State Senator
- Eran Harrill President, Black Chamber of Commerce of OKC
- Bill Lance Secretary of Commerce, Chickasaw Nation
- Sen. Kevin Matthews Oklahoma State Senate
- Lisa Powell Executive Director, Enid Regional Development Alliance
- Becky Reynolds Executive Director, Little Dixie Community Action Agency
- Adam Soltani Executive Director, CAIR Oklahoma
- Hon. Cindy Truong District Judge, Oklahoma County







Census 2020

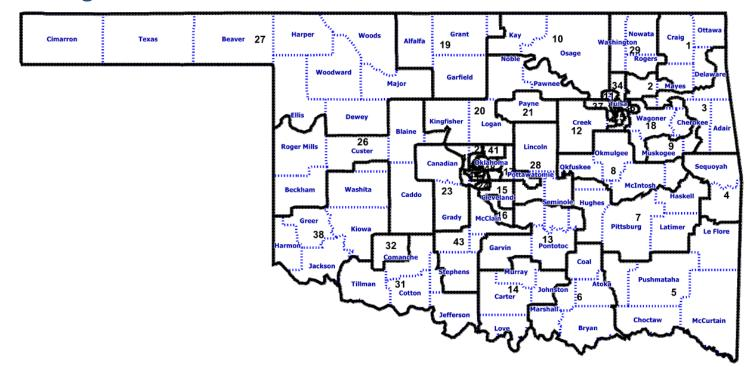
Counting everyone once, only once and in the right place.





Democracy

- Apportionment of members of the House of Representatives Article 1, Section 2 of U.S. Constitution
- Redistricting







Business & Government Decisions

- Business location and expansion
 - Access to consumers
 - Access to workforce
 - Residential construction
- Determination of mix of goods and services provided
- Used to support marketing plans evaluated by lenders and investors
- Budgeting, spending





Federal Programs Distribute based on Decennial Census

OKLAHOMA

In FY2016, Oklahoma received

\$9,364,879,721

through 55 federal spending programs guided by data derived from the 2010 Census.

Source: George Washington University

Federal Programs Using Decennial Census Information (sample)

- Health & Human Services
 - Medicaid
 - Temporary Assistance for Needy Families (TANF)
 - Head Start
 - CDBG
- USDA
 - Supplemental Nutrition Assistance Program (SNAP)
 - Low to Moderate Income Housing Loans
 - National School Lunch Programs
 - Rural Business Loans
- Department of Education
 - Federal Direct Student Loans
 - Pell Grants
 - State Grants for Supporting Effective Instruction
- Department of Transportation
 - Highway Planning & Construction
 - Transit Formula Grants
- Housing & Urban Development
- Department of Labor







Population Estimates



- Decennial Census provides the initial population base to estimate intercensal population counts
- Residents missed in 2010 have an impact in 2019
- Residents missed in 2020 will have an impact through 2029
- Population estimates serve as controls for the American Community Survey





Census Bureau Surveys

Decennial Census American Community Survey Retail Trade Survey Survey of Entrepreneurs Survey of Jails Survey of Manufacturers Survey of School Finance Survey of State & Local Gov't Wholesale Trade Survey **Consumer Expenditure Survey Economic Census**

Export Statistics Import Statistics National Crime Victimization Survey of Children's Health **Quarterly Workforce Indicators Survey of Construction Surv. of Income & Participation National Prisoner Statistics Manufacturing Energy Consum. National Health Interview Stats County Business Patterns**





Census Bureau Geographies

State

County

City

Town

Tribal Areas

Congressional District

State Senate District

State House District

Metropolitan Statistical Area

Zip Code

Urban & Rural Area

Voting District

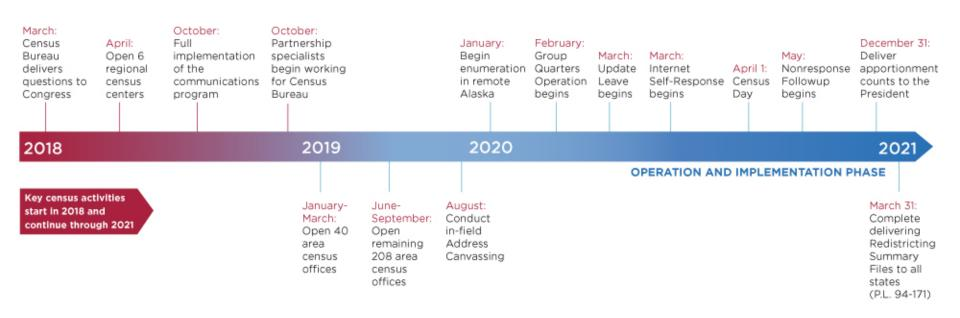
School District

Census Tract

Census Block

Road to the 2020 Census

2020 Census Operational Timeline









Census 2020

- LUCA (Local Update of Census Addresses)
 - Summer 2018
- PSAP (Participant Statistical Area Survey)
 - Spring 2019

Current Programs

- Count Review
- BAS (Boundary & Annexation Survey)
- LUCA Appeals Due Oct 14
- New Construction Survey Due Oct 20
- Complete Count





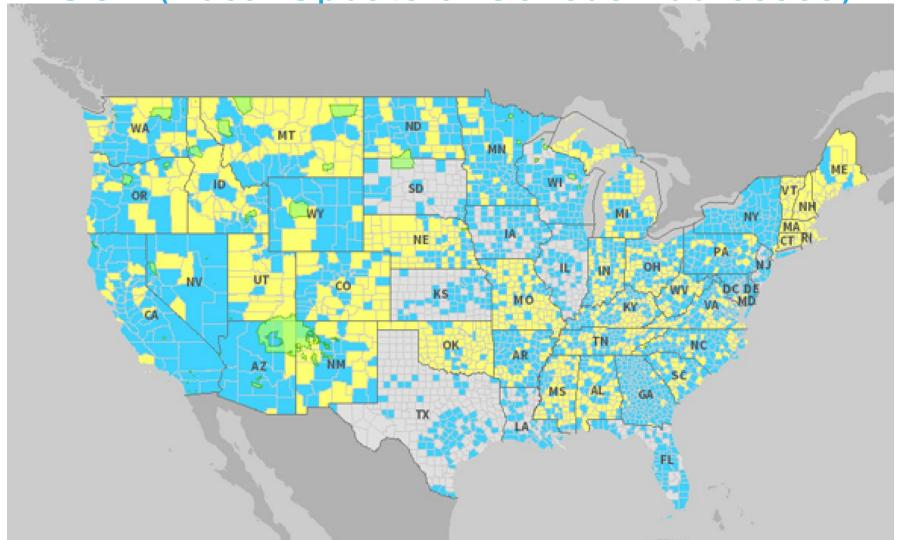
LUCA (Local Update of Census Addresses)

- Mailed to highest elected official in state, county, city or town
- Title 13 protected information
- Updates the database of residential addresses that Census Bureau has on file
- Once every 10 years
- 84,519 addresses 36,000 additional
- 45 days





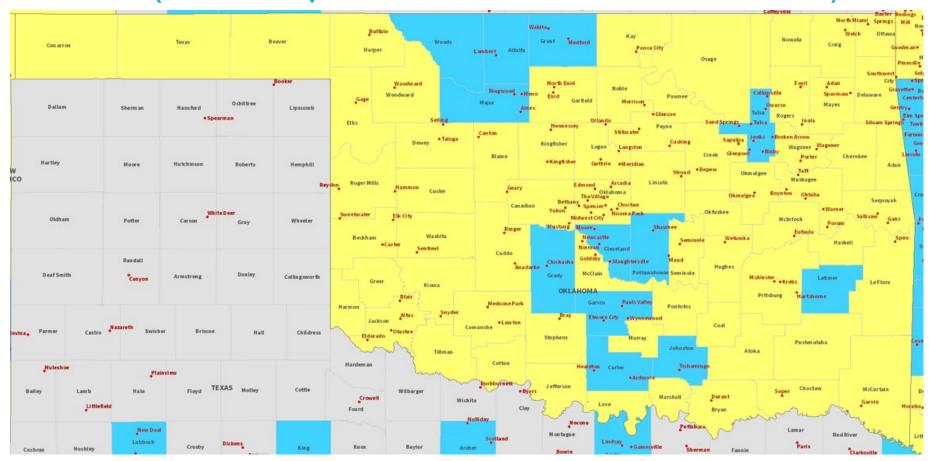
LUCA (Local Update of Census Addresses)







LUCA (Local Update of Census Addresses)








LUCA (Example Process)

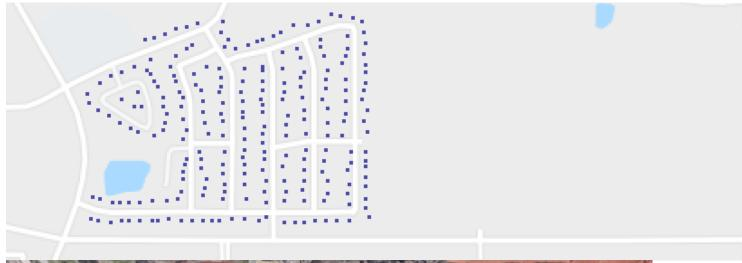








LUCA (Example)









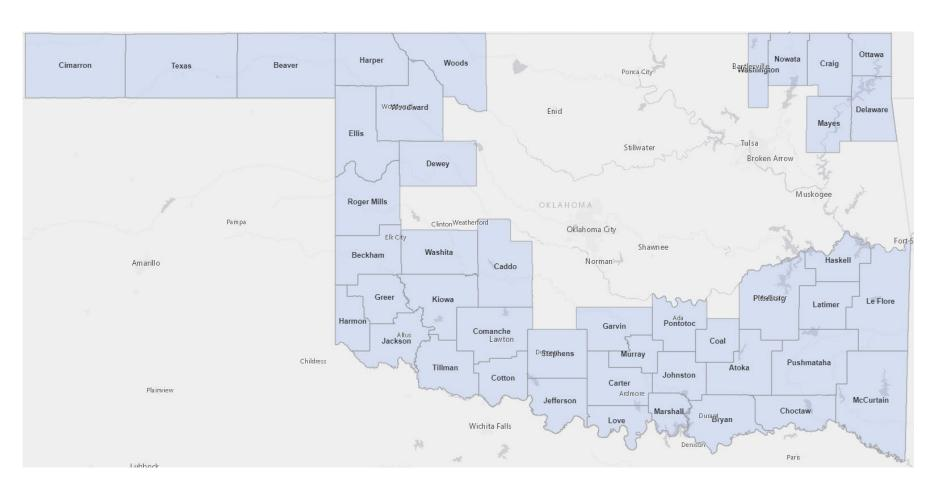
PSAP (Participant Statistical Area Survey)

- Mailed to highest elected official in state, county, city or town
- Updates the boundaries of Census Tracts, Census Blocks, Census Designated Place, Census County Divisions
- Once every 10 years





PSAP (Participant Statistical Area Survey)







Count Review

- Mailed to highest elected official in state
- Builds on LUCA
- Once every 10 years
- September 26-27 Training
- January-February 2020
- June 2020





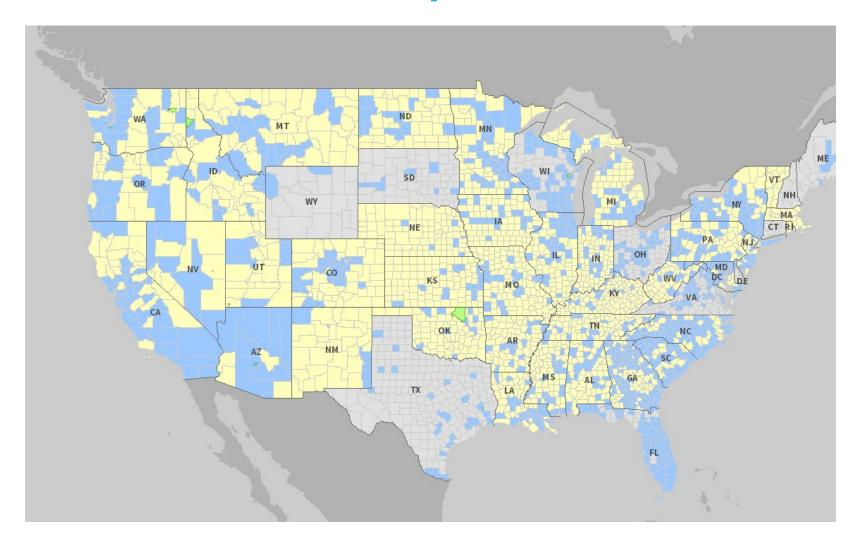
New Construction Survey

- Mailed to highest elected official in state
- Similar to LUCA, but focuses on new construction
- Last chance for inclusion in 2020 Census
- Once every 10 years





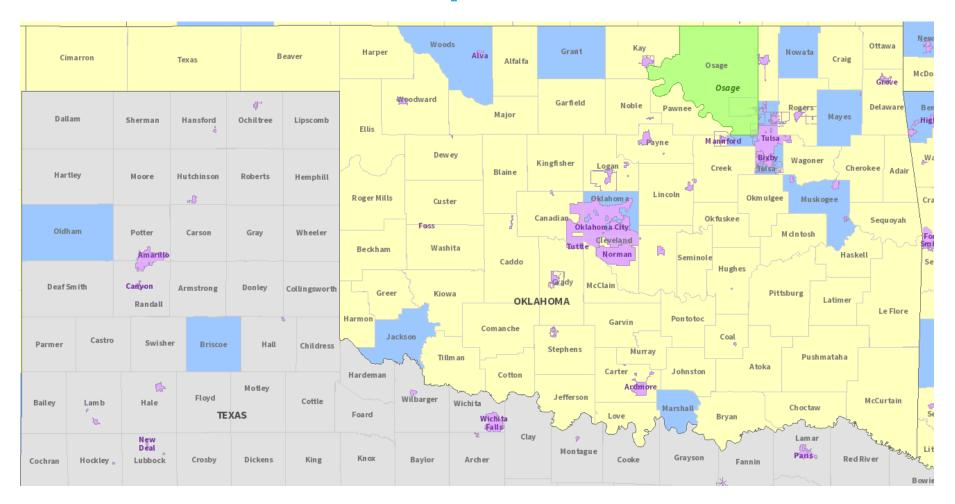
New Construction Update







New Construction Update







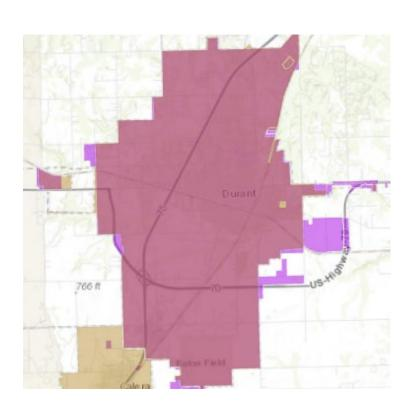
BAS (Boundary & Annexation Survey)

- Mailed to highest elected official in state, county, city or town
- Updates the boundaries of counties, towns and cities that Census Bureau has on file
- Annually





BAS (Boundary & Annexation Survey)

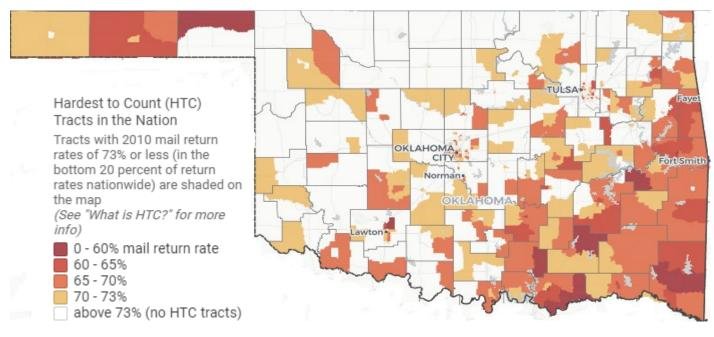






Census Complete Count

Hardest to Count (HTC) Tracts in Oklahoma by Census Tracts



In 2010, Only 75.5% of the state of Oklahoma households mailed back their 2010 census questionnaire.

https://www.censushardtocountmaps2020.us/





Organizations Directly Tied to the Census counts and Federal Funds

A wide variety of people and organizations use census data to support research, advocate for causes, and locate specific population

- Regional hospitals
- Municipalities
- Local governments
- School food programs
- Faith based organizations
- Chambers of commerce
- Tribes
- Local charities and nonprofit Organizations





Hardest to Count (Young Children)

- An estimated 5% of children under the age of 5 were not counted in the 2010 Census. That's about 1 million young children, the highest of any age group.
- As of 2016, there was a total of 95,000 children under 5 years living in Hard-to-Count Census Tracts in Oklahoma

(https://comm.ncsl.org/productfiles/112406131/AECF_2018_kidscountdatabook.pdf)

