CareerTech Performance Review January 2024

A transparent view of the system that elevates skills-based education opportunities

- Review of the systems approach to training a workforce
- Review of the funding performance of FY23
- Review of opportunities to impact more Oklahomans

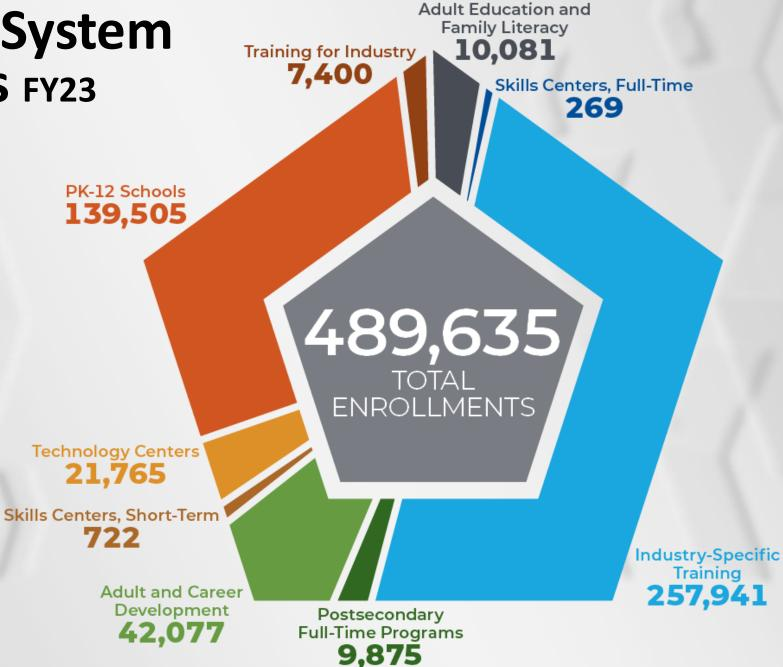


FY23 General Appropriations

\$137,602,932











Business and Industry



General Appropriation Expenditures for Business and Industry: \$6,206,475

- Created growth from 6,671 businesses to 8,764
- Equates to 3,258,764 hours of training in the 307,418 enrollments



Skills Centers

991 SKILLS CENTERS PROGRAM COMPLETERS



Students served, short-term







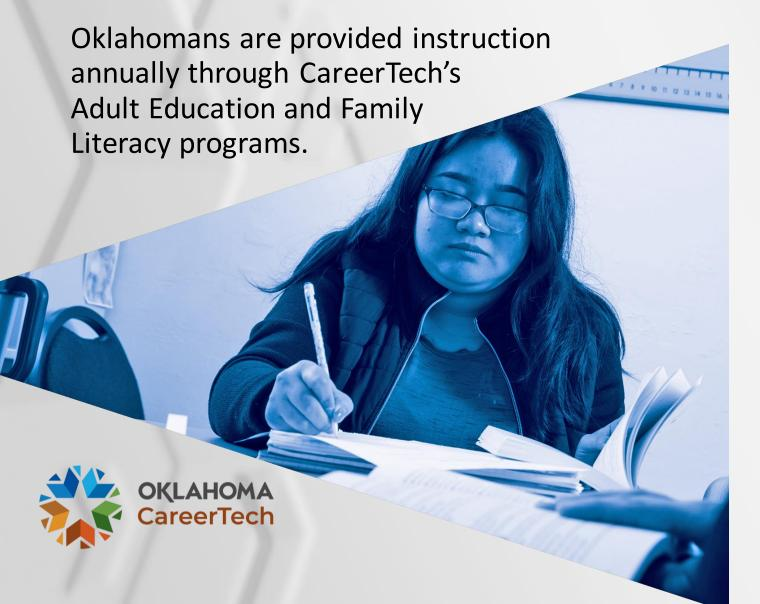


General Appropriation Expenditures for Skills Centers: \$5,148,833

- Beginning construction on the new facility at Vinita
- Maintains a 95% placement rate



Adult Education and Family Literacy

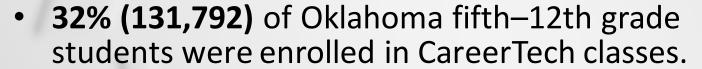


General Appropriation Expenditures for Adult Education and Family Literacy: \$584,477

- 32 AEFL providers at 118 sites
- 10,081 total students served
- 6,812 students working on high school equivalency
- 2,219 correctional center students
- 193 English literacy/civics students



CareerTech programs are available to students in fifth through 12th grades in Oklahoma's PK-12 schools.



- 42% (86,414) of Oklahoma ninth–12th grade students were enrolled in CareerTech classes.
- There were **131,792** secondary CareerTech enrollments (some students may take more than one offering).





PK-12 Schools

TEACHERS IN COMPREHENSIVE SCHOOLS FY23













Education

Business and Information Technology Ed

Family and Consumer Sciences Ed

Health Careers Education

Marketing Education

Science, Tech, Engineering and Math

Trade and Industrial Education















Enrollments

29,192 24,581 **Enrollments**

39,122 **Enrollments**

Enrollments

2,605 **Enrollments**

41,405 **Enrollments**

1,778 **Enrollments**

General Appropriation Expenditures for PK-12 Program Assistance and Salary Supplement: \$19,624,499

Record number of enrollments for the second year in a row















FY24 General Appropriation Increase \$22,603,636

Certified Teacher Salary Increase

\$9,948,597

Flex Benefit Allowance \$1,400,000

Secondary Program Funding

\$10,041,578

- Addition of 173.5 programs last year
- Six schools added programs that previously had no CTE offering

CDL Funding

\$1,213,461

Increasing from 450 Class A to 900 annually



ENROLLMENT BY CAREER CLUSTER FY23

Agriculture, Food and Natural Resources Architecture and Construction > 3,240 Arts, Audio/Video Technology and Communications 1,077 Business Management and Administration 1,295 **Education and Training** 128 228 Finance) Health Science > 6,661 Hospitality and Tourism 852 Human Services 2,409 Information Technology > 2,949 Law, Public Safety, Corrections and Security Manufacturing > 3,308 Marketing 289 Science, Technology, Engineering and Mathematics 3,934 Transportation, Distribution and Logistics 4,307 **Energy and Power**

31,640

• Growth of **9.3**%

Trained 72% of LPNs for the State

Appropriations Request for FY25

Secure funding for the Oklahoma CareerTech system to meet the workforce education needs of our state and people.



AMOUNT
\$1,500,000
\$10,500,000
\$8,100,000
\$7,600,000
\$10,800,000
\$750,000
\$2,000,000
\$500,000
\$41,750,000

FY24 General Appropriation

\$160,206,568

FY25 General Appropriation Request



\$41,750,000

TOTAL \$201,956,568



FY25 - Increased General Appropriation required to fund the Flex Benefit Allowance (FBA) for the Technology Centers

*Statutory Requirement (Title 70-26-104)

\$1,500,000

enrollment increase of \$853,049

Workforce Training

\$37,000,000

\$10,500,000

Health Careers

- Growth in 28 programs
- Addition of 19 programs

Construction Trades

- Growth in 21 programs
- Addition of 17 programs

Manufacturing

- Growth in 21 programs
- Addition of 17 programs

Addition of 37 Programs

Agriculture; Arts, Audio/Video Tech & Communication; Business, Management and Administration; Education; Energy; Hospitality and Tourism; IT; Public Safety; and STEM

\$8,100,000

\$7,600,000

\$10,800,000





Incarcerated Individual Training

\$750,000

Transition Services Construction Trades

\$300,000

\$450,000

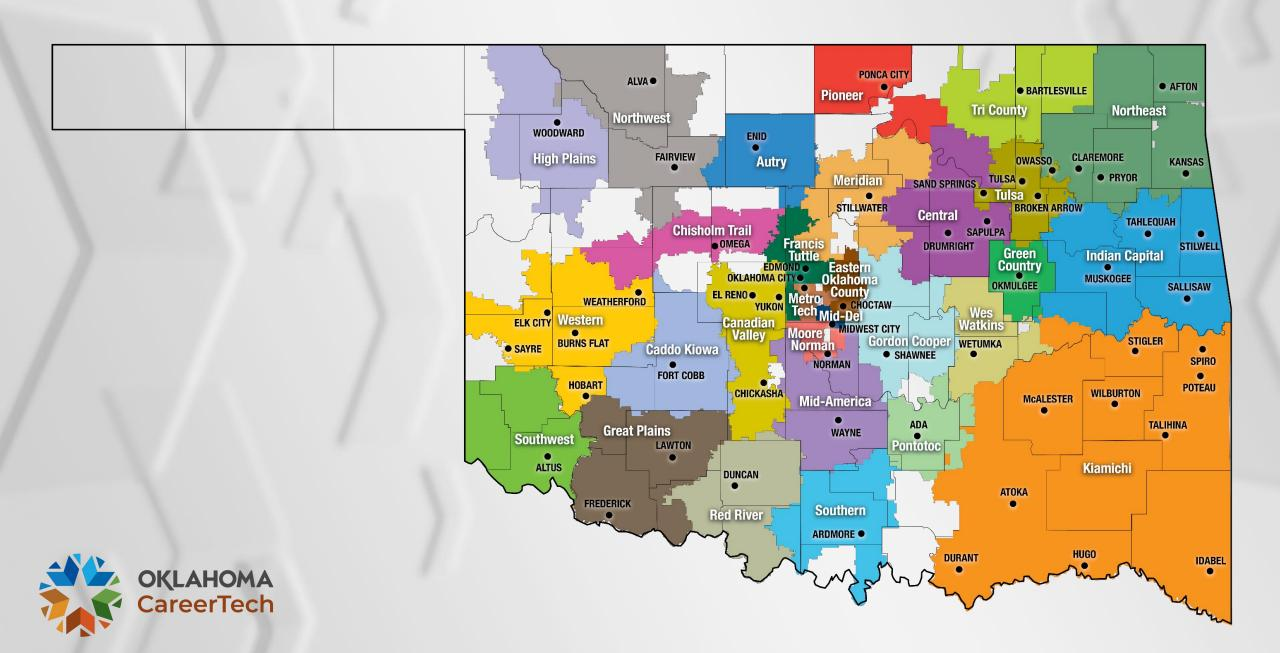
Empower Oklahoma by CareerTech

\$2,000,000

To braid services of TANF, SNAP E&T, Adult Education, JAG and CTE Training

Career and Technology Education Expansion

\$500,000





FY24 General Appropriation

FY25 Appropriation Request

\$160,206,568 \$41,750,000

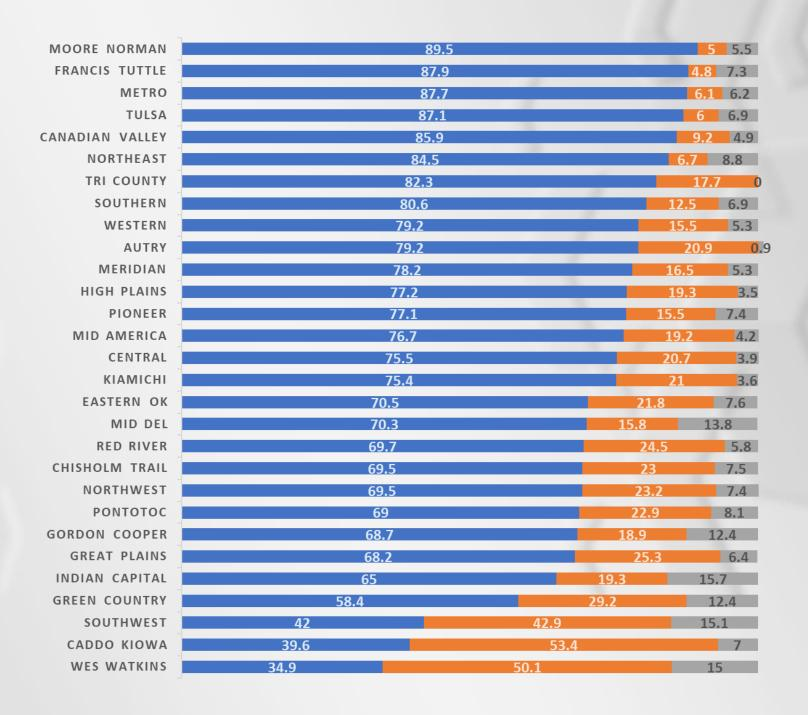
FY25 General Appropriation Total

\$201,956,568

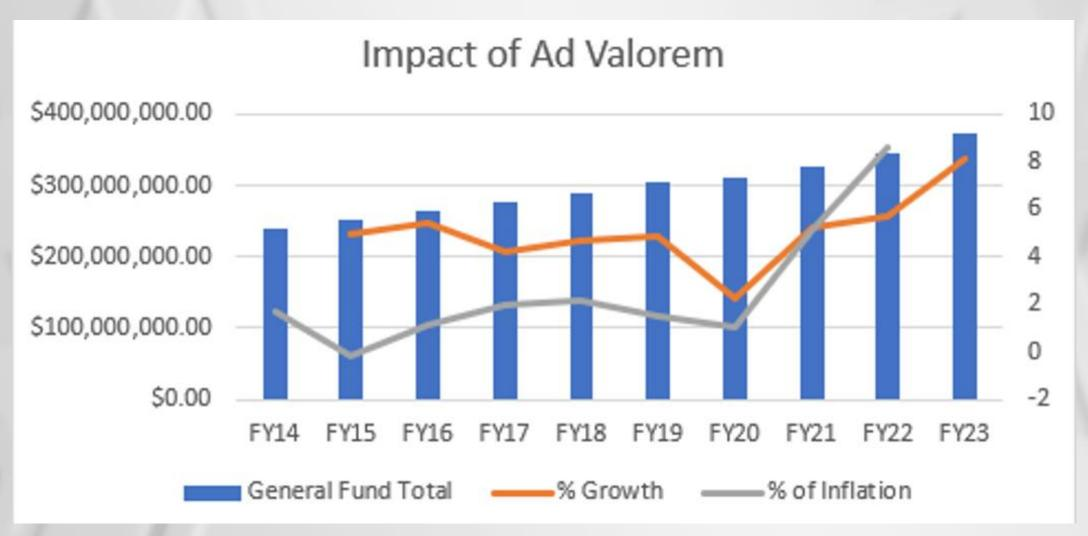
Funding Sources by Technology Center

Local State Federal

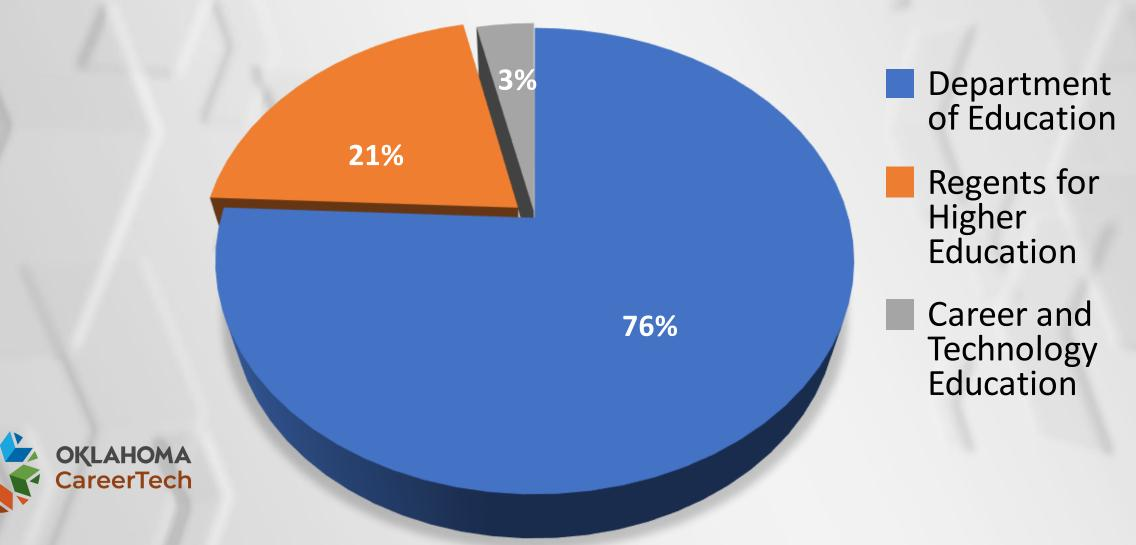




Ad Valorem Lacks Ability for Growth in Technology Centers



CareerTech Appropriations Compared to Other Educational Entities



Thank you

