

# OKLAHOMA CHILD CARE & EARLY EDUCATION 2020

### **OKLAHOMA COUNTY**

COUNTY SEAT: OKLAHOMA

**QUALITY RANK: 28** 



### NEED: CHILDREN NEEDING CARE WHILE PARENTS WORK

	AGE	CHILD Population	CHILDREN WITH WORKING PARENTS		
		NUMBER	NUMBER	PERCENT	
	0-5	68,047	43,095	63.3%	
	6-12	69,544	48,403	69.6%	
	0-12	137,591	91,498	66.5%	

### **AVAILABILITY: LICENSED CHILD CARE**

	NUMBER OF FACILITIES	TOTAL CAPACITY	DHS SUBSIDY
COUNTY TOTAL	597	26,002	n/a
CENTERS	n/a	n/a	n/a
HOMES	n/a	n/a	n/a

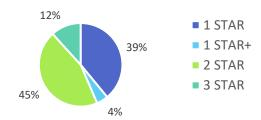
### AFFORDABILITY: CHILD CARE COST

CENTERS Average full-time weekly		HOMES Average full-time weekly	
UNDER 1	\$196.44	UNDER 1	\$161.85
1 YEAR	\$179.82	1 YEAR	\$153.18
2 YEARS	\$168.01	2 YEARS	\$147.27
3 YEARS	\$159.42	3 YEARS	\$143.79
4-5 YEARS	\$149.83	4-5 YEARS	\$137.53
KINDERGARTEN+	\$134.71	KINDERGARTEN+	\$125.75

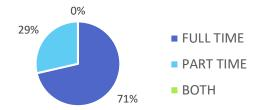
10.0% of children whose parents work receive child care paid for by OKDHS subsidy.

n/a: no facilities operate in the county, - no data reported for county

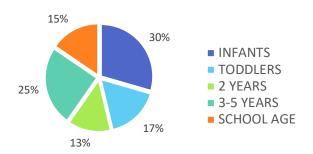
## QUALITY: STAR RATINGS FOR CHILD CARE FACILITIES



### **AMOUNT OF CARE SOUGHT**



### AGES FOR WHOM CARE IS SOUGHT



### **EARLY EDUCATION**

AGE	4 YEAR OLD Pre-Kindergarten		KINDERGARTEN	
	½ DAY	FULL DAY	½ DAY	FULL DAY
# OF SITES	21	103	0	119
# ENROLLED	863	7,483	0	11,230

76.2% of 4 year olds are enrolled in a full or part day Pre-K program.

107.5% of 5 year olds are enrolled in a full or part day Kindergarten program.

### NON-TRADITIONAL SCHEDULES SOUGHT

