

OKLAHOMA CHILD CARE & Early Education 2020

OKLAHOMA STATE

COUNTY SEAT: OKLAHOMA CITY

NEED: CHILDREN NEEDING CARE WHILE PARENTS WORK

AGE	CHILD Population	CHILDREN WITH WORKING PARENTS		
	NUMBER	NUMBER	PERCENT	
0-5	302,792	187,600	62.0%	
6-12	361,743	248,464	68.7%	
0-12	664,535	436,212	65.6%	

AVAILABILITY: LICENSED CHILD CARE

	NUMBER OF Facilities	TOTAL CAPACITY	DHS SUBSIDY
STATE TOTAL	2,389	88,918	62.7%
CENTERS	938	75,664	50.7%
HOMES	1,451	13,254	81.2%

AFFORDABILITY: CHILD CARE COST

CENTERS Average full-time weekly		HOMES Average full-time weekly	
UNDER 1	\$150.39	UNDER 1	\$121.20
1 YEAR	\$140.00	1 YEAR	\$118.55
2 YEARS	\$132.06	2 YEARS	\$115.79
3 YEARS	\$126.96	3 YEARS	\$114.59
4-5 YEARS	\$118.66	4-5 YEARS	\$113.14
KINDERGARTEN+	\$104.23	KINDERGARTEN+	\$105.70

7% of children whose parents work receive child care paid for by OKDHS subsidy.

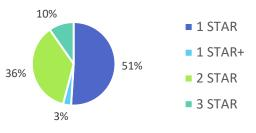
n/a: no facilities operate in the county, - no data reported for county

EARLY EDUCATION

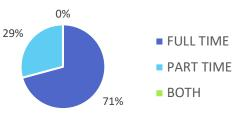
AGE	4 YEAR OLD Pre-kindergarten		KINDER	GARTEN
	½ DAY	FULL DAY	½ DAY	FULL DAY
# OF SITES	100	766	17	847
# ENROLLED	4,959	36,533	59	51,818

73.7% of 4 year olds are enrolled in a full or part day Pre-K program. 98.9% of 5 year olds are enrolled in a full or part day Kindergarten program.

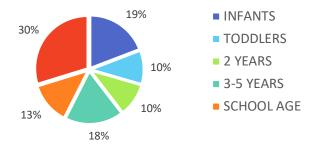
QUALITY: STAR RATINGS FOR CHILD CARE FACILITIES



AMOUNT OF CARE SOUGHT



AGES FOR WHOM CARE IS SOUGHT



NON-TRADITIONAL SCHEDULES SOUGHT

