County Highway System

Title 69 § 601

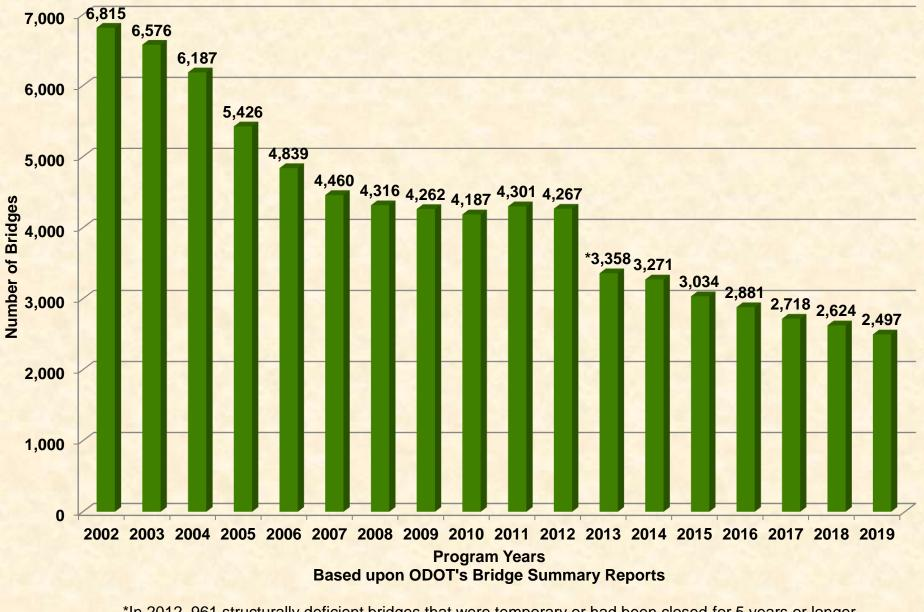


Infrastructure

- 82,960 road miles
- 4,911 miles within 521 small cities / towns
- 70% gravel / 30% paved

- 13,600 bridges
- 15% deficient bridges, over 2,000 structures.

Counties' Structurally Deficient Bridges



*In 2012, 961 structurally deficient bridges that were temporary or had been closed for 5 years or longer were removed from the bridge Inventory.

Maintenance Funding

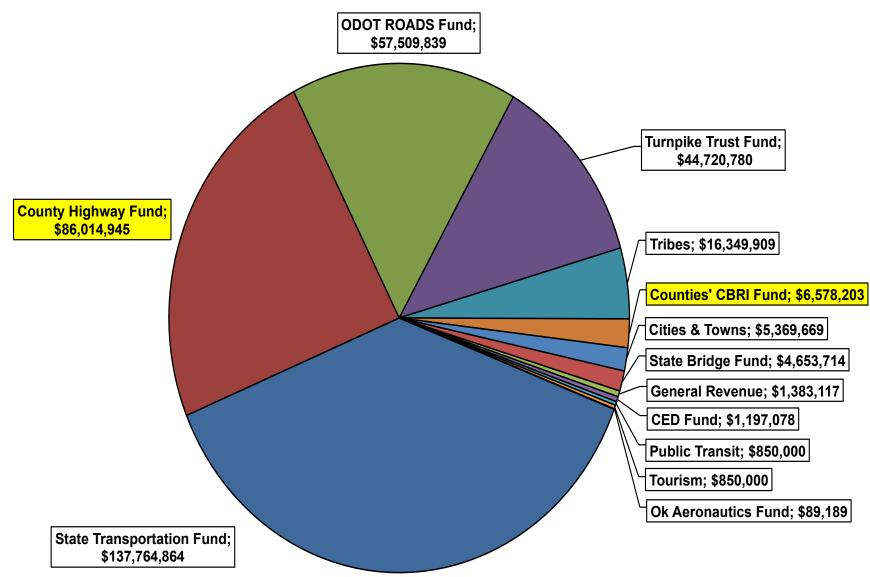
- County Highway fund
- County Bridge and Road Improvement Fund (CBRI)
- State tax revenue sources:
 - * Gasoline
 - * Diesel
 - *** Motor Vehicle Collections**
 - **& Gross Production**

Funding Apportionments

Four statutory formulas:

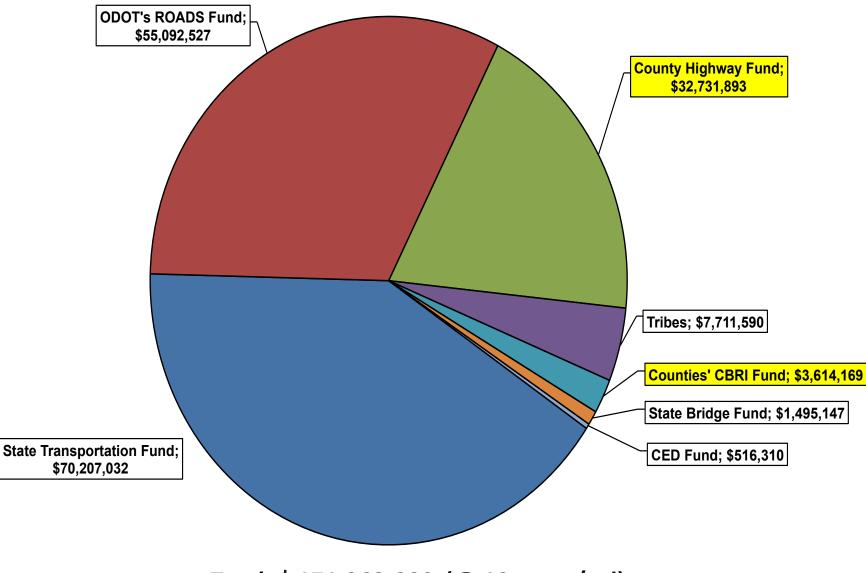
- Land area
- Population
- Road mileage

State Gasoline Tax Apportionments FY 2020



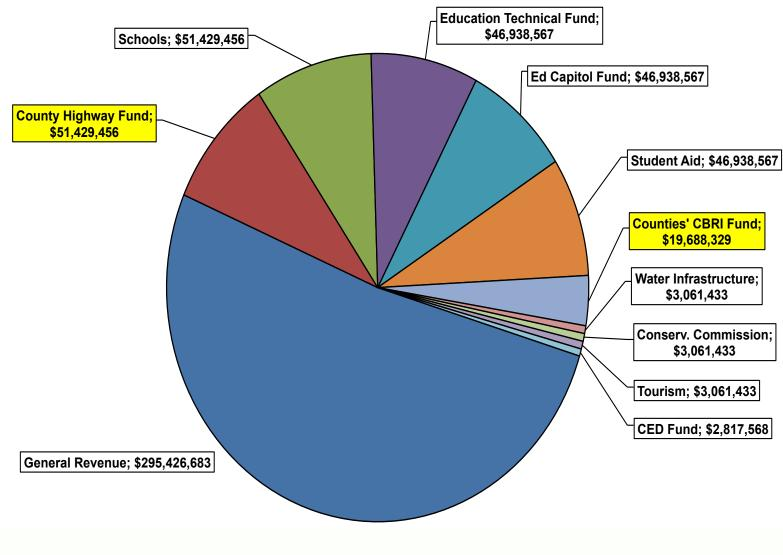
Total: \$ 363,331,305 (@ 19 cents/gal & 5 cents on CNG/LNG)

State Diesel Tax Apportionments FY 2020



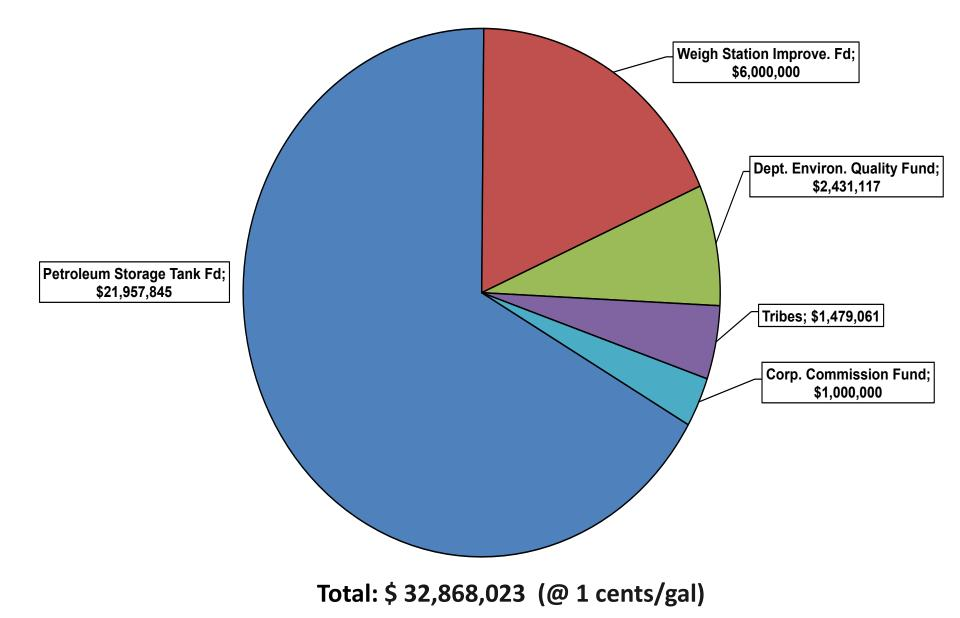
Total: \$ 171,368,666 (@ 19 cents/gal)

State Gross Production (Oil) Tax Apportionments FY 2020

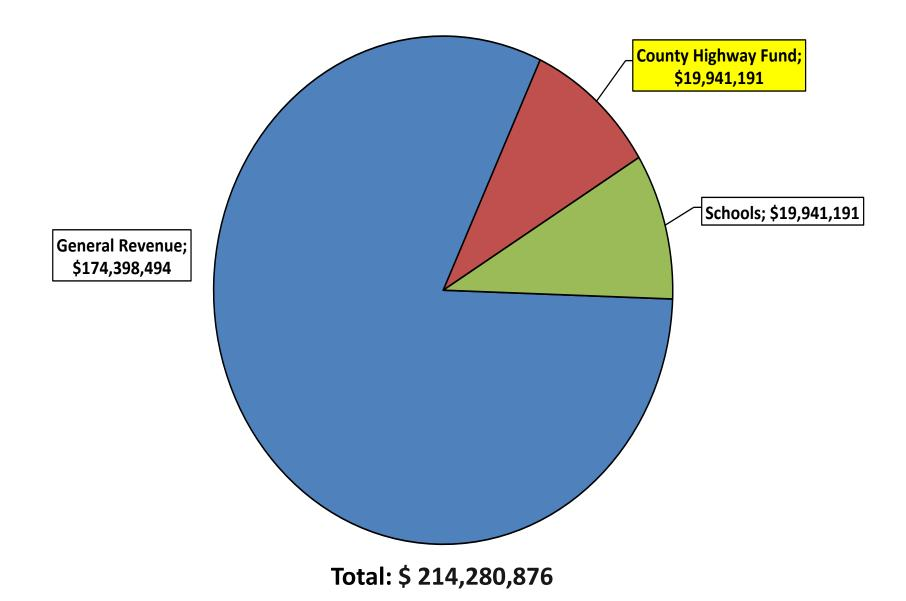


Total: \$ 570,791,493

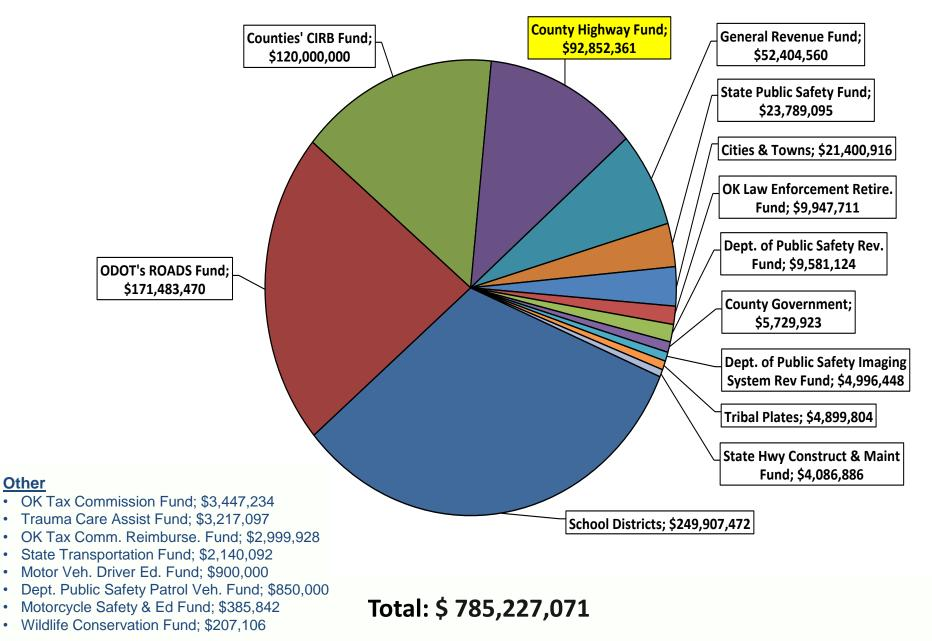
Additional Motor Fuel Tax Apportionments FY 2020



State Gross Production (Natural Gas) Tax Apportionments FY 2020



State Motor Vehicle Collection Tax Apportionments FY 2020



٠

•

•

٠

SB 1888

- Concerned by possible drop of maintenance dollars.
- Transfers 35% of County Improvements for Roads and Bridges, CIRB, fund to the County Highway Fund for FY 2021.
- A total of 42 million dollars will be transferred using one of the statutory apportionment formulas.
- Formula uses land area, county road miles and rural population (cities<5,000)

SB 1888 Status

- First disbursement made in August 2020.
- Without SB 1888 funding, 21% drop in statewide county maintenance dollars.
- With the funding, 9% drop in statewide county maintenance dollars.

SB 1888 Status

- Comanche: with +2.1%; without -11.3%
- Craig: with, +4.7%; without -11.6%
- LeFlore: with +6.4%; without -13.0%
- Osage: with, -1.3%; without -17.5%
- Ottawa: with +4.8%; without -13.2%
- Tulsa: with, -2.0%; without -8.3%
- Sequoyah: with +12.1%; without -10.6%
- Wagoner: with +8.0%; without -12.4%